AirArabia

RESULTS PRESENTATION Q3 2022



Q3 IN FOCUS



STRATEGIC SUMMARY – Q3 / 9M 2022

- Air Arabia continue to deliver solid operational and financial performance.
- Record financial results for Q3 and 9M, an increase of 242% in net profit during the first nine month backed up by high customer demand for air travel.
- 10 new aircraft added to the fleet and 14 new routes launched across all hubs during the first nine months.
- Over 9 million passenger carried in first 9M, up 118% compared to same period of last year.
- Air Arabia continues with its expansion strategy / launched new joint venture to form "Air Arabia Sudan" in partnership with DAL Group.
- "Fly Jinnah" Pakistan's new airline (JV), has received its AOC and AOL and started its operations in November.
- "Fly Arna" Armenia's national airline (JV), expanded its operations to five destinations.



FINANCIAL REVIEW Q3/9M



KEY PERFORMANCE – Q3 2022

(AED Millions)	2022	2021	Change	%
Pax (m)	2.42	0.98	1.44	292%
LF %	80%	64%	16%	1%
Revenue (m)	1606	804	802	174%
Operating Profit / (Loss)	339.8	138	201.2	333%
Operating Profit / (Loss) Margin %	21%	17.2%	4%	
Net Profit / (Loss)	416	209	207	99%

* Pax (all hubs)	3,904,828	1,927,631



KEY PERFORMANCE – 9M 2022

2021	2021	Change	%
6.03	2.57	3.46	135%
79%	68%	11%	16%
3,849	1,872	1,977	106%
781	203	578	284%
20%	10.8%	9%	
867	253	613	242%
-	6.03 79% 3,849 781 20%	6.032.5779%68%3,8491,87278120320%10.8%	6.032.573.4679%68%11%3,8491,8721,97778120357820%10.8%9%

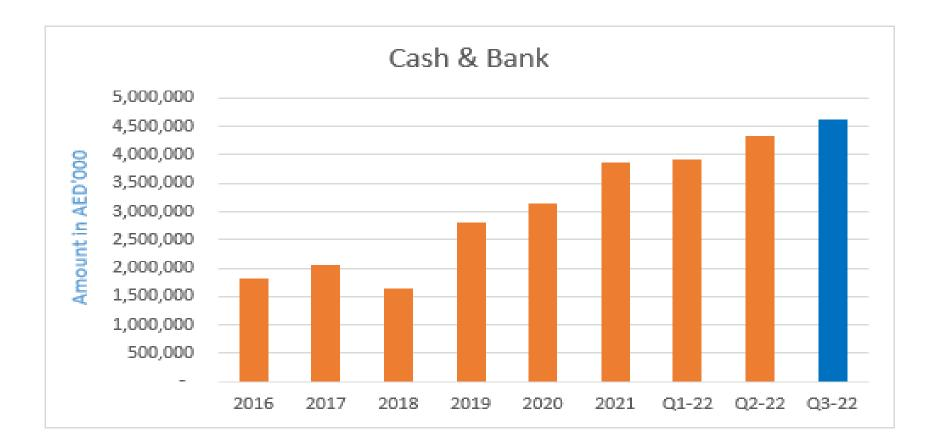


BALANCE SHEET – 9M 2022

(AED Millions)	9M 2022	YE 2021	Change	%
Assets				
Non Current Assets	8,793	8,665	128	1.5%
Current Assets	5,619	4,641	978	21.1%
Total Assets	14,412	13,306	1,106	8.3%
Liabilities & Equity				
Non Current Liabilities	3,664	4,079	-415	-10%
Current Liabilities	3,932	3,152	780	25%
Total Liabilities	7,596	7,231	365	5%
Capital & Reserves				
Equity	6,816	6,075	741	12.2%
Total Liabilities & Equities	14,412	13,306	1,106	8.3%



CASH GENERATION



Cash & Bank



Retained Earnings



FLEET STATUS 9M 2022



CURRENT FLEET



Airbus A320ceo

59 Aircraft in service

Fleet Allocation / Current

- 42 Sharjah 08 Abu Dhabi
- 09 Morocco 02 Armenia
- 04 Egypt 03 Pakistan



Airbus A321ceo/A321neo LR

9 Aircraft in service

120 Airbus A320 family aircraft on

order with delivery starting in 2024.



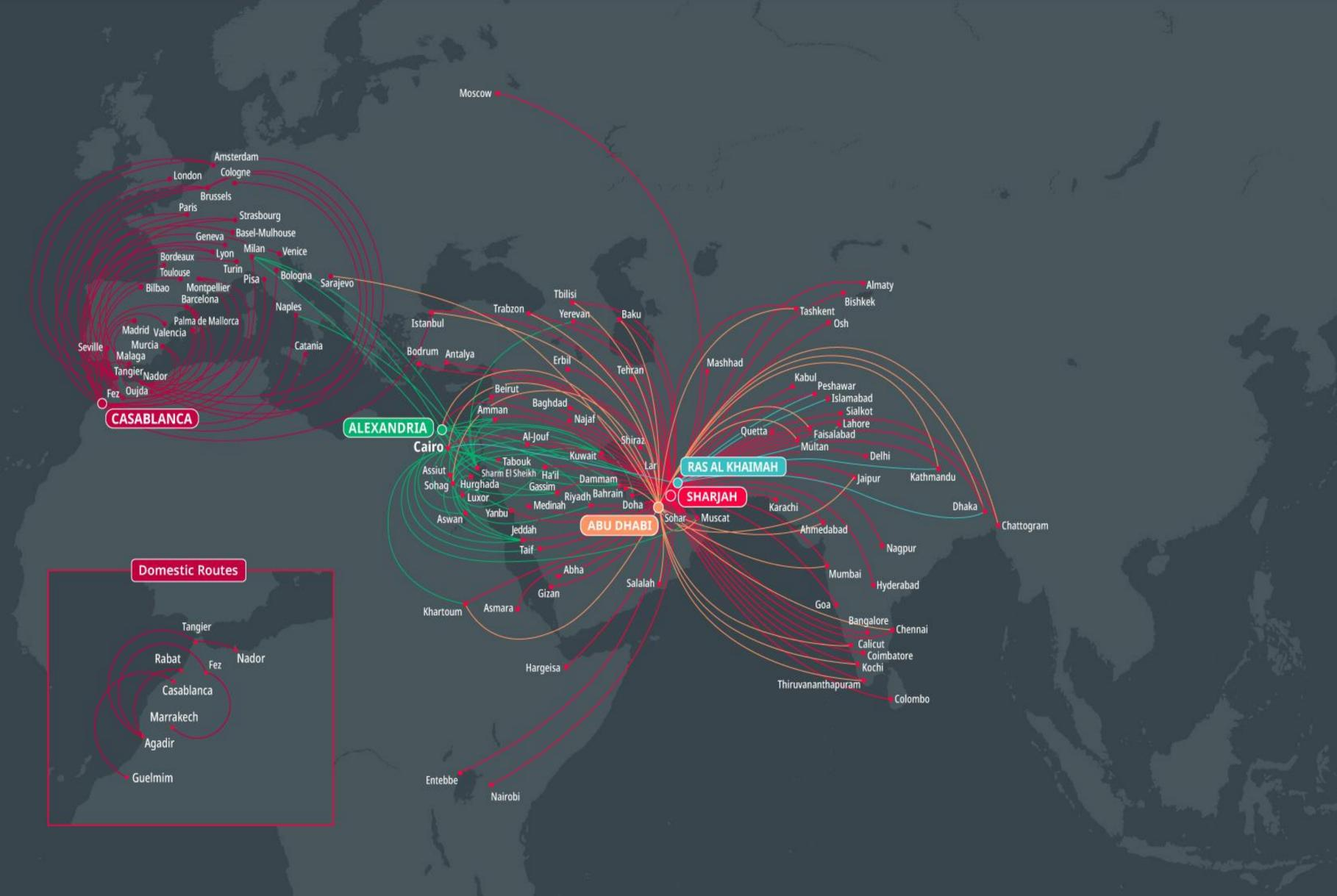
OUTLOOK

- The aviation industry continues to witness a strong recovery in air travel, despite the geo-political challenges and high oil prices.
- Global economic uncertainty driving airlines towards cautious optimism. The IMF forecast a global growth slowdown and volatile economic conditions for next year.
- Air Arabia continues with its expansion strategy and remains customer-centric focus through adopting latest technology and innovative products.
- Air Arabia remain committed to lower its costs and drive higher operational efficiency across board.



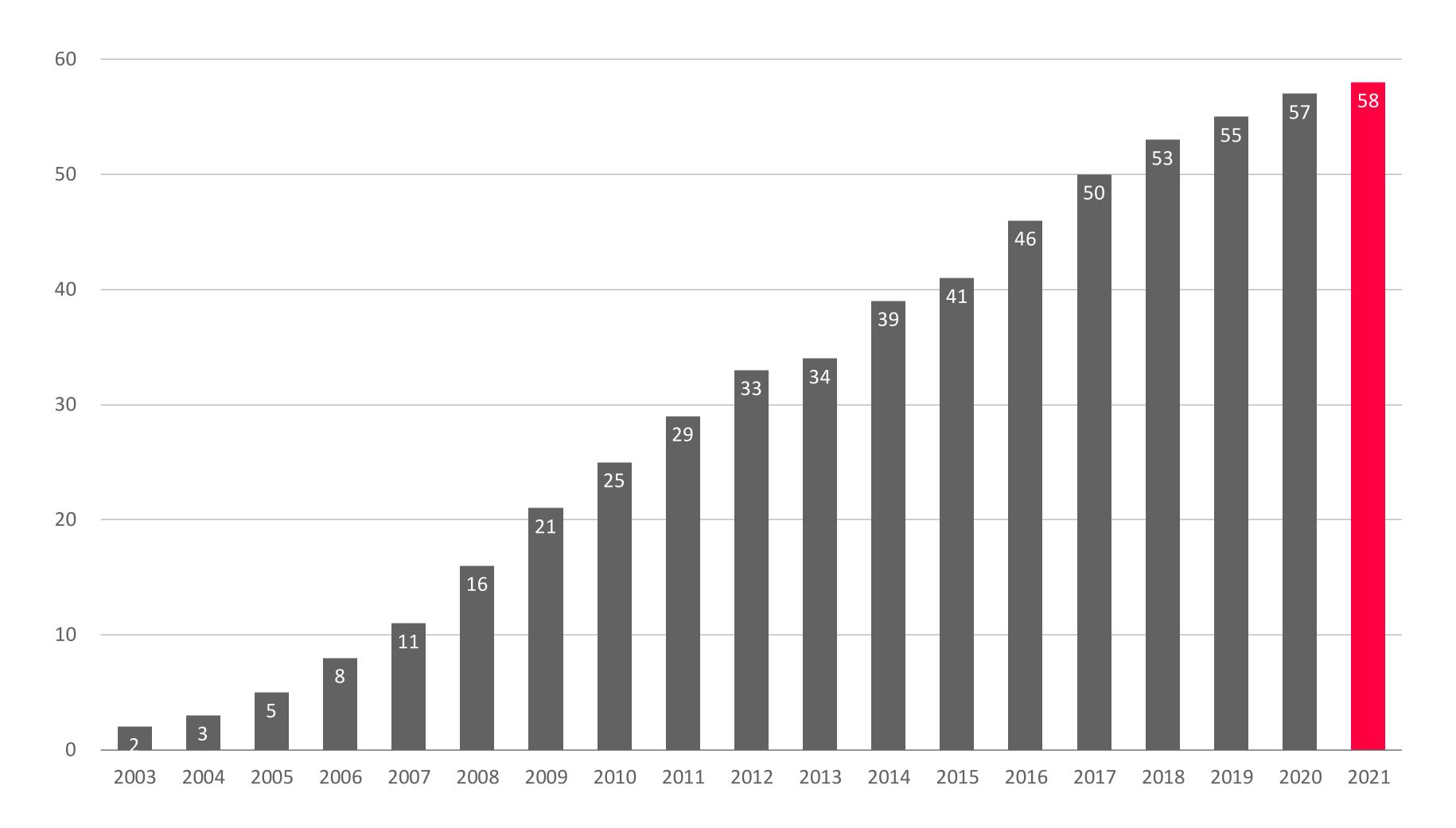
APPENDIX





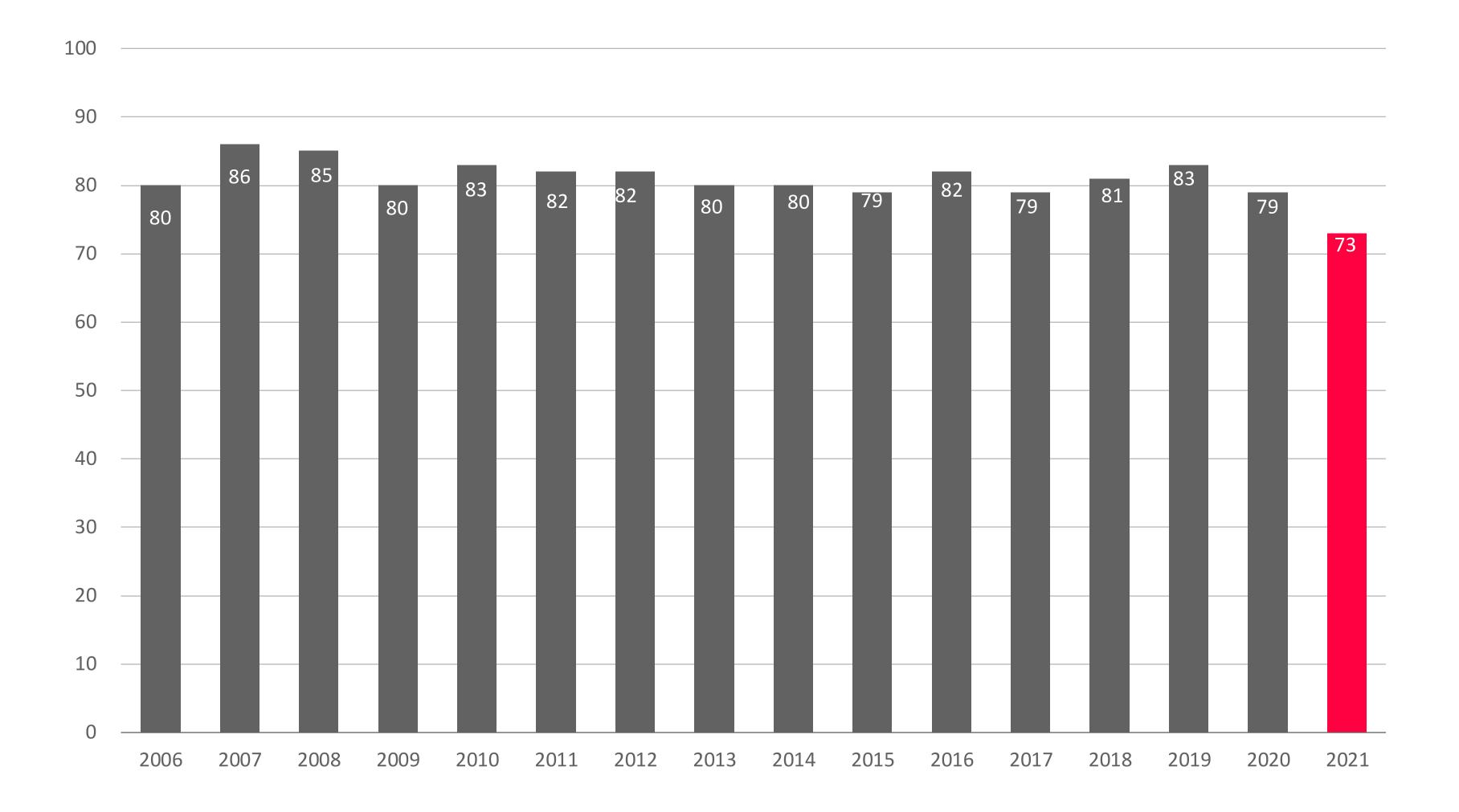


FLEET SIZE HISTORICAL YEARLY



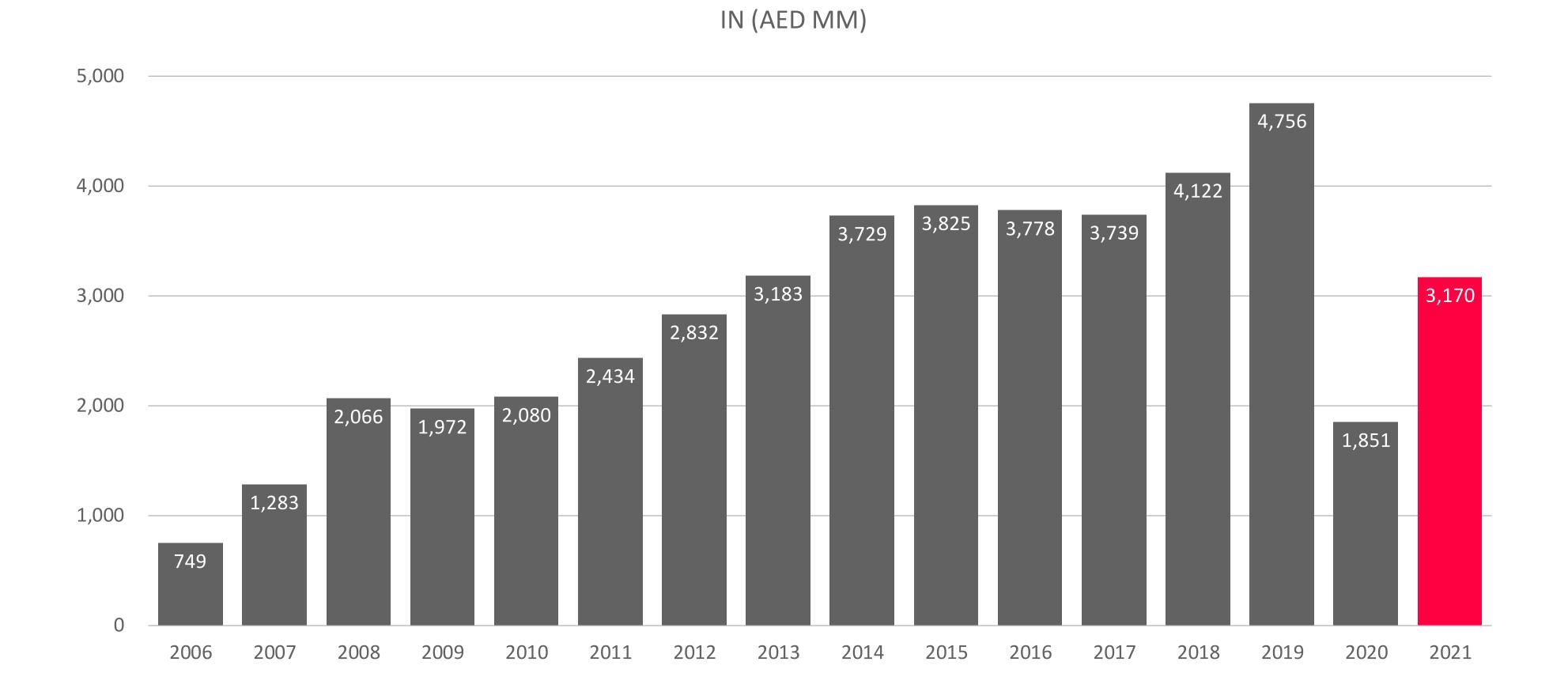


SEAT LOAD FACTOR HISTORICAL YEARLY





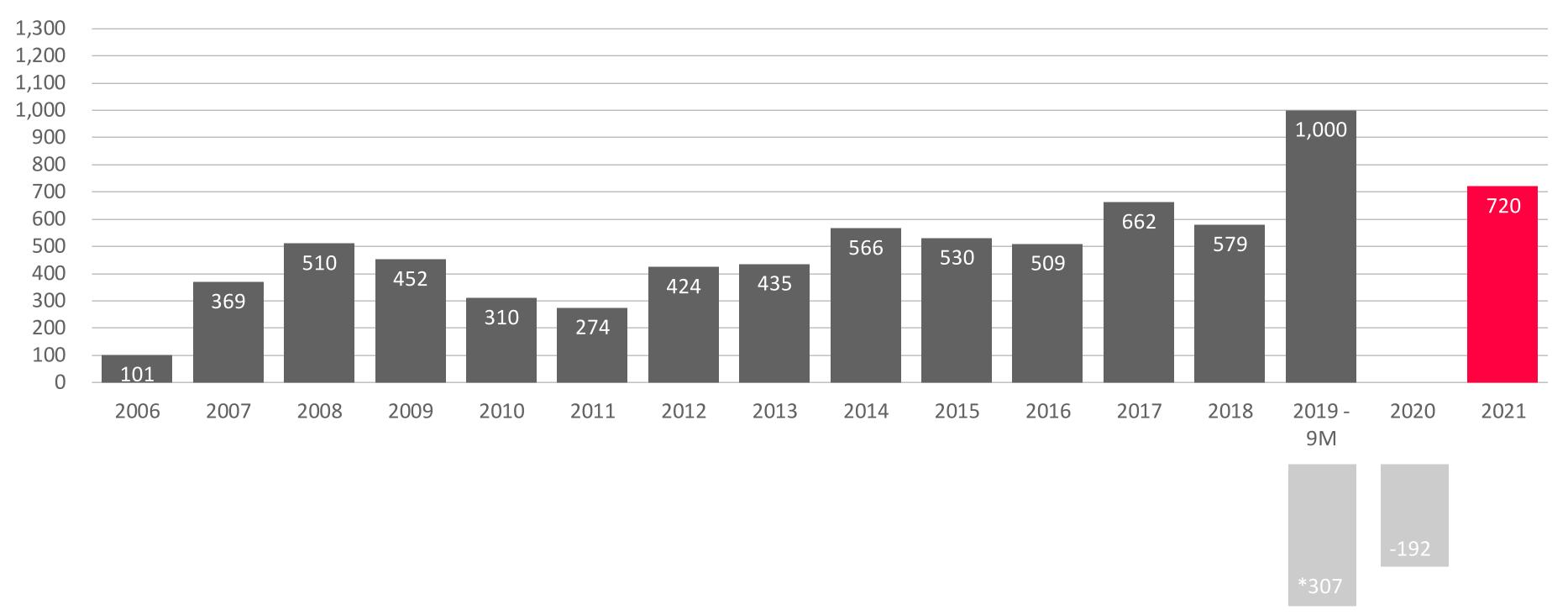
REVENUE HISTORICAL YEARLY





NET PROFIT HISTORICAL YEARLY

IN (AED MM)



*2018 reported net profit absorbed AED307 million accumulated loss following the impairment decision taken in relation to the Group's full financial exposure to Abraaj Capital.



CORPORATE SOCIAL RESPONSIBILITY

Air Arabia's award winning corporate social responsibility program "Charity Cloud' provides sustainable education and healthcare initiatives in underprivileged communities across the world. Charity Cloud built and operates over 15 schools and clinics in 12 countries and treats over 30,000 patient yearly and provides education for over



1,000	student	every	year.
-------	---------	-------	-------

Charity Cloud Schools	Charity Cloud Clinics
Sri Lanka	Sudan
India	Yemen
Nepal	Egypt
Turkey	Sri Lanka
Kenya	Bangladesh
Egypt	
Morocco	







AIR ARABIA GROUP COMPANIES





























CONTACT US investor-relations.airarabia.com +971 6 5088939 investorrelations@airarabia.com www.airarabia.com



DISCLAIMER

Information contained in this presentation is subject to change without notice, its accuracy is not guaranteed and it may not contain all material information concerning the company. Neither we nor our advisors make any representation regarding, and assume no responsibility or liability for, the accuracy or completeness of, or any errors or omissions in, any information contained herein.

In addition, the information contains projections and forward-looking statements that reflect the company's current views with respect to future events and financial performance. These views are based on current assumptions which are subject to various risks and which may change over time. No assurance can be given that future events will occur, that projections will be achieved, or that the company's assumptions are correct.

Actual results may differ materially from those projected. This presentation is strictly not to be distributed without the explicit consent of Company management under any circumstance.

